

Instructions: Locking Ratings in DRDP Online

Table of Contents

Introduction	2
Instructions	2
Lock Role	2
Locking Ratings	2
Helpful Resources for DRDP Online	5

1/9/2019 1 | Page

Introduction

This document aims to provide instruction for agency administrators, site administrators, and teachers of record on locking classroom and individual child ratings.

Instructions

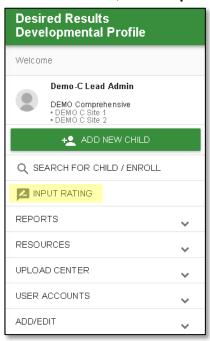
Lock Role

Users with the agency administrator, site administrator, or teacher of record role may lock ratings.

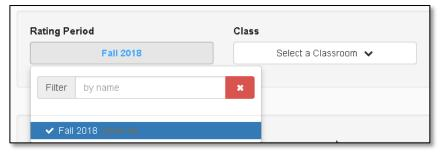
Locking Ratings

Ratings are locked under Input Rating. A user with the teacher of record role can lock ratings for children in the class or classes to which they are assigned. A site or agency administrator can lock ratings for each class within the site/agency without adding themselves directly to the class; the user must be assigned to the site.

1. From the left nav, select Input Rating.



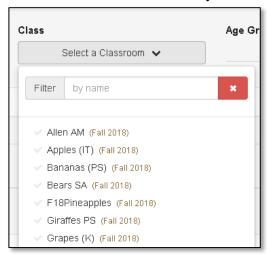
2. Under **Rating Period**, select the period you want to lock ratings.



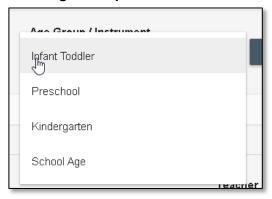
Note: The current rating period will be selected by default.

DRDP ONLINE LOCKING RATINGS

3. Under **Class**, select the class you would like to lock ratings.



4. Under Age Group/Instrument, select the instrument view for the class.

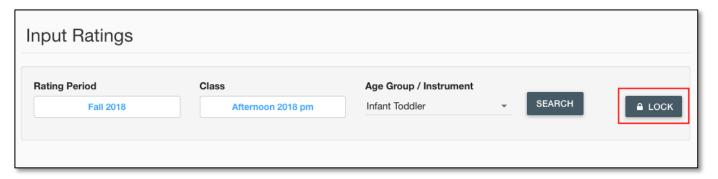


5. Once you've chosen an instrument, select **Search**.



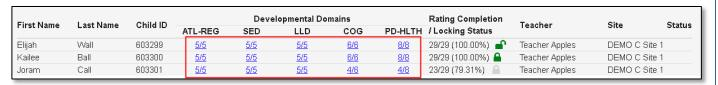
Note: All three options - rating period, class, and age group/instrument - must be selected to search.

6. If all children's ratings are complete, the class ratings can be locked for all children by selecting the **LOCK** button.

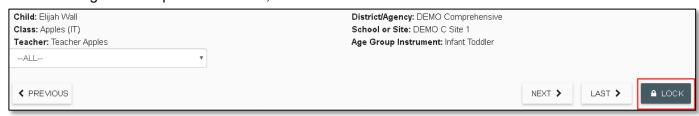


If all class ratings are incomplete, an individual child record can still be locked by selecting one of the child's ratings.

1/9/2019



Once all ratings are complete and saved, the LOCK button can be selected to lock the individual record.




Note: Children with unlocked but complete ratings will show the green unlock symbol in the search results.

Rating Completion / Locking Status	Teacher	Site	Status
29/29 (100.00%)	Teacher Apples	DEMO C Site	1
29/29 (100.00%)	Teacher Apples	DEMO C Site	1
23/29 (79.31%)	Teacher Apples	DEMO C Site	1
21/29 (72.41%)	Teacher Apples	DEMO C Site	1

A child with a completed and locked rating will show the green locked symbol.

Rating Completion / Locking Status	Teacher	Site S	Status
29/29 (100.00%)	Teacher Apples	DEMO C Site 1	
29/29 (100.00%	Teacher Apples	DEMO C Site 1	
23/29 (79.31%)	Teacher Apples	DEMO C Site 1	
21/29 (72.41%)	Teacher Apples	DEMO C Site 1	

Ratings not yet eligible to be locked because they are incomplete will show a grayed-out lock symbol.



7. After selecting the **LOCK** button, a window will pop up asking if the current date is the date of assessment. Select **YES** if the current date is correct or **NO** to generate a calendar where you can select the assessment date.

Note: If an entire class is locked at once, the selected date will be for every child in that class.

1/9/2019 4 | Page

Helpful Resources for DRDP Online

To access additional resources and instructions for DRDP Online, visit the <u>DRDP Online</u> section of the Desired Results website. You can also register for DRDP Online webinars from the <u>Training</u> section of the <u>Desired Results website</u>.

1/9/2019 5 | Page